

ViConnect







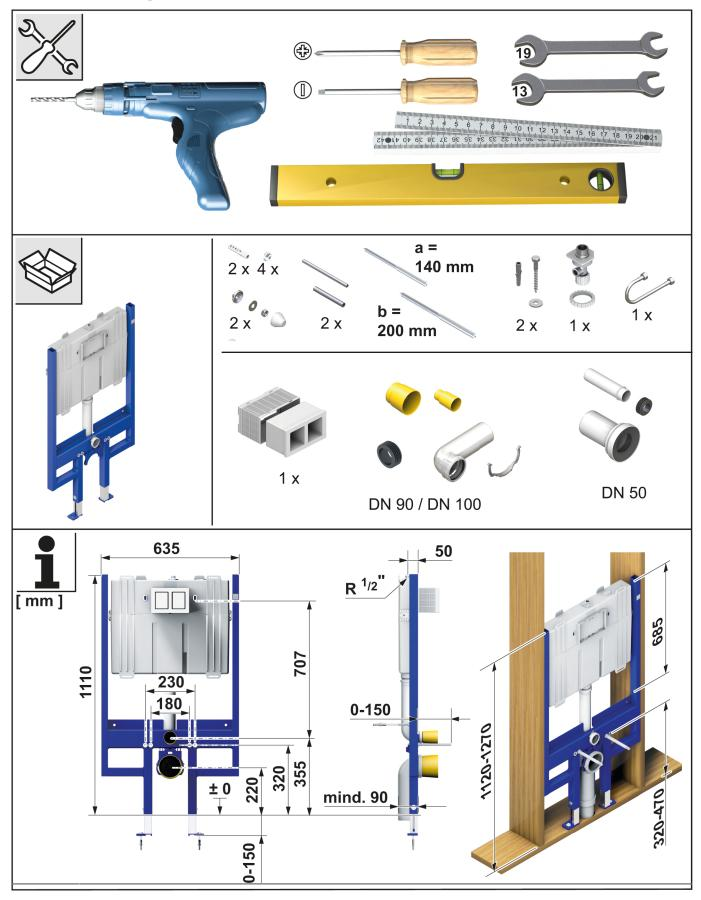
Installation instructions



ARGENTAUST.AU



2 Installation requirements





- 1. Inspect all parts prior to installation for suitability and/or defects.
- 2. Any suspected defect should be reported as soon as possible.
- **3.** Should any product be installed despite a fault having been found and reported, liability will not be accepted for the cost of labour to remove and install any replacement product/s.



Important

The product must be installed by a qualified person in a manner prescribed by local & statutory regulations and to the manufacturer's specifications.



Important

Inlet valve water pressure and pipe sizing must comply with AS3500-4 & Manufacturers specifications.

- Maximum 500 kpa static.
- Minimum 100 kpa dynamic.
- Not suitable for low pressure systems.



3 Warranty conditions



Important

Warranty is only valid if products are installed and operated in accordance with the manufacturers instructions.



Important

Documents of purchase and/or installer compliance certificates need to be produced to validate the product is within the manufacturers warranty period.



Important

Argent Australia Pty Ltd is the authorised distributor and warranty agent for these products.

Argent Australia Pty Ltd must be contacted to authorise any service within the warranty period.



Important

WELS and Watermark regulations are applicable to all WC toilets and flushing systems sold in the Australian market.



Important

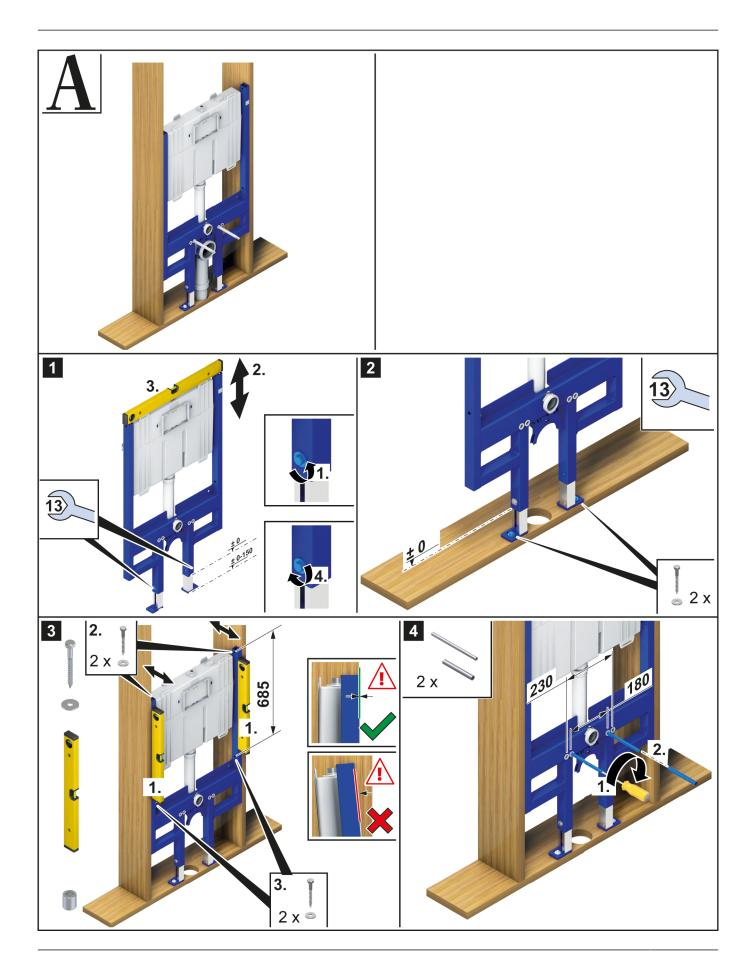
All Villeroy & Boch in-wall cisterns are supplied with kee-seal and flush pipe to connect to wall hung and or wall-faced pans.



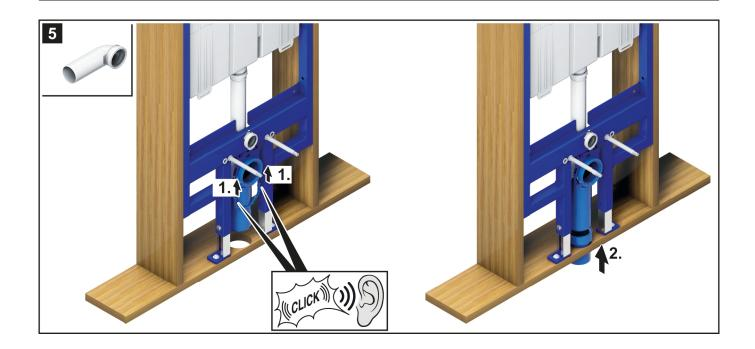
Important

A large range of flush plates are available to suit the Villeroy & Boch in-wall cisterns.

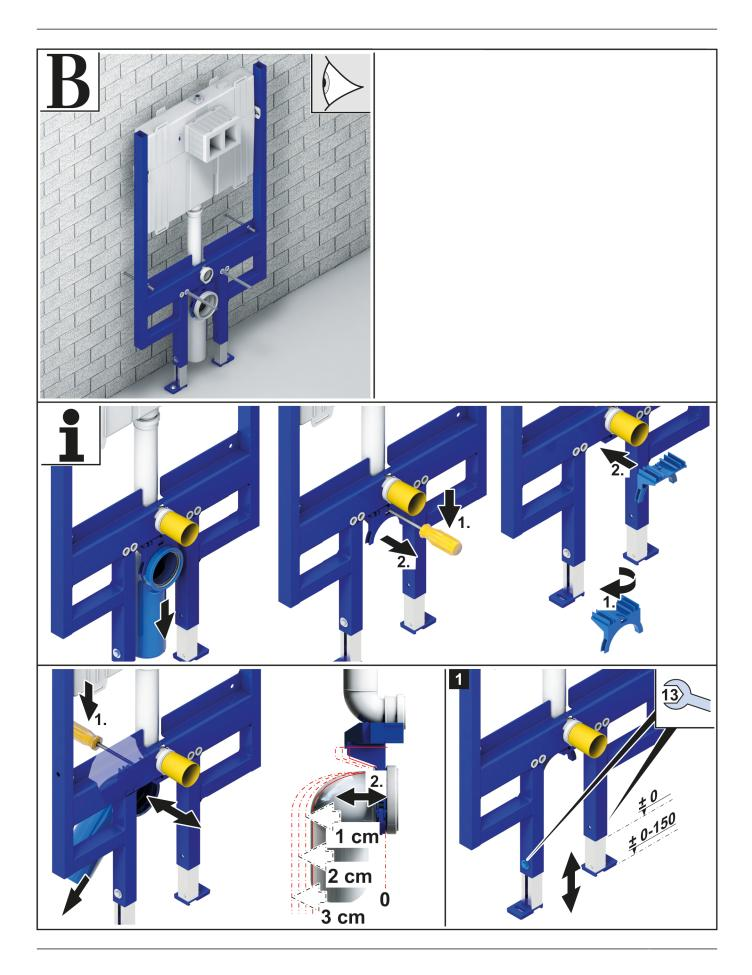




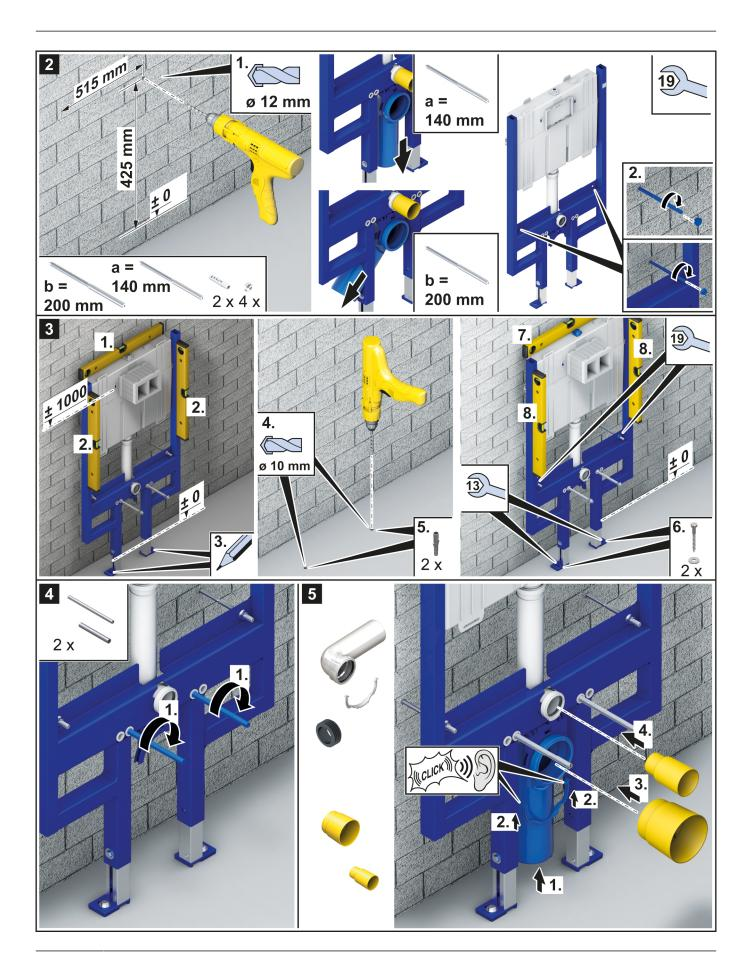




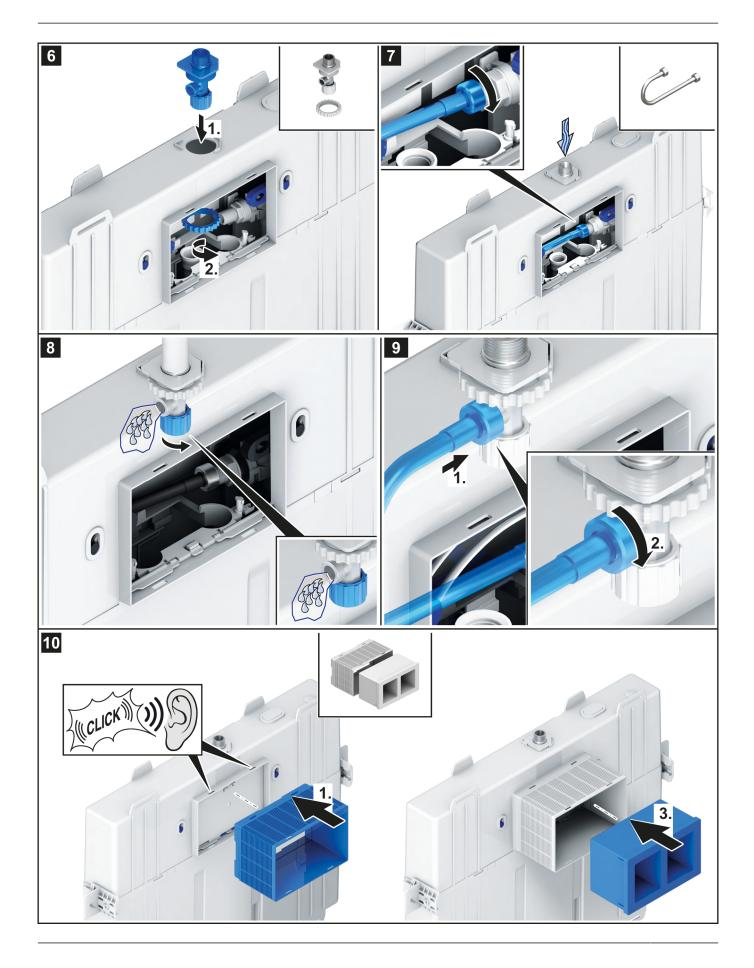




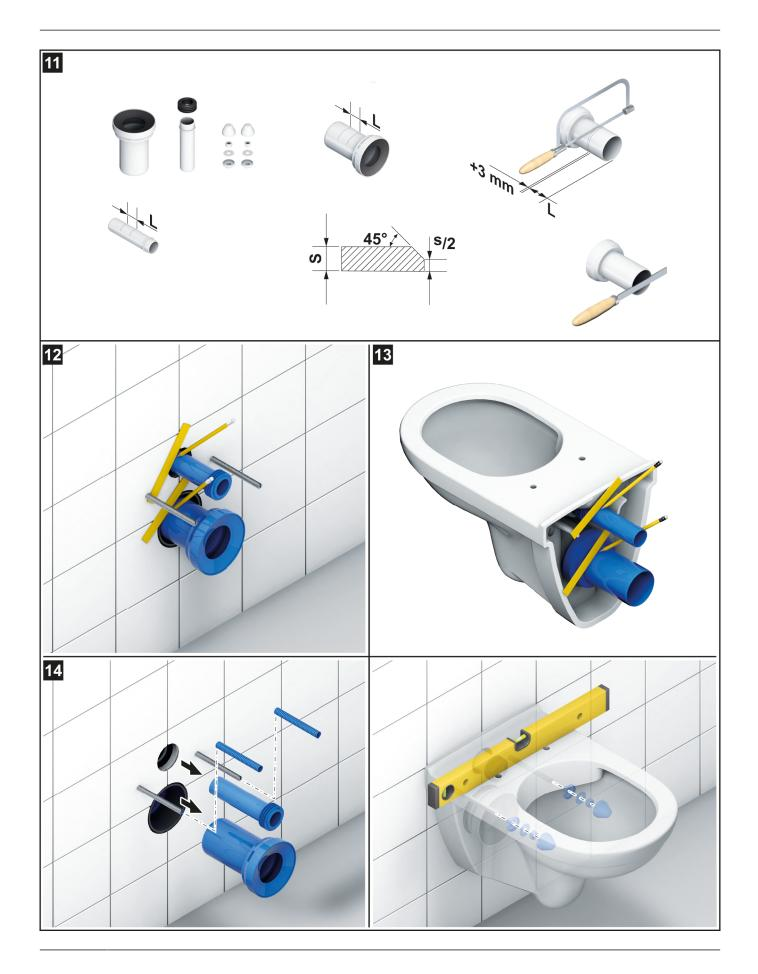




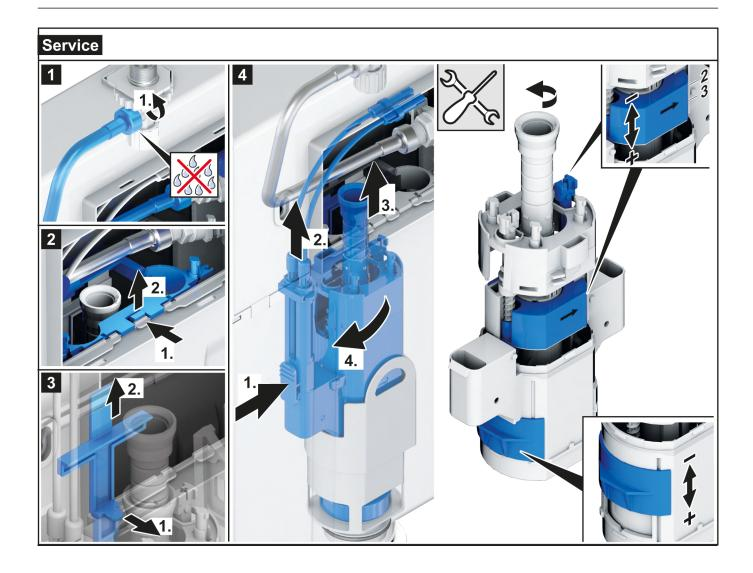














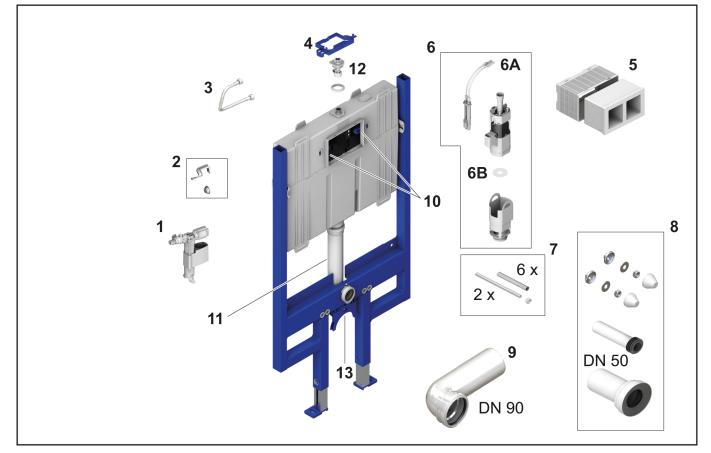
4 Care and Maintenance

- With daily care, your Villeroy & Boch products will shine for many years to come.
- For the daily cleaning, we recommend using a soft, non-abrasive sponge or cloth. If you wish to use a cleaning agent, it is best to use a standard, general-purpose cleaning agent.
- You can use all standard cleaning agents.
- Villeroy & Boch products are resistant to all acids and alkalis typically used in the home (as well as cosmetic and medical products containing solvents, alcohol and acetone).
- Please do not use any aggressive cleaning agents that are harmful to the environment.
- As on all surfaces, Villeroy & Boch products will also be damaged by the regular use of scouring creams and powders, highly concentrated drain cleaning chemicals, special tap/metal cleaning agents or bleaching agents containing chlorine.
- Microfibre cloths are suitable for Villeroy & Boch ceramics.
- Tip: Dampen microfibre cloths before use.



EN

5 Spare Parts



Pos.	Description	Article Number
1	ViConnect fill valve	8L32 70 00
2	ViConnect Set of seals	9224 89 00
3	ViConnect flexible hose watermark	9223 41 00
4	ViConnect Positioning device	9223 46 00
5	ViConnect Protection box	9221 01 00
6	ViConnect Flush valve	8L11 34 00
6A	ViConnect Cable box	9224 95 00
6B	ViConnect Sealing ring	9221 07 00
7	ViConnect WC fastenings M12	9224 96 00
8	ViConnect WC connection kit DN 90	9224 97 00
9	ViConnect WC connecting bend 90°, DN 90	9224 99 00
10	ViConnect Clip	9223 08 00
11	ViConnect Adjustable flush pipe with cladding	9221 03 00
12	ViConnect Angle valve connection set R 1/2", watermark	9223 39 00
13	ViConnect Pipe support clip with adapter, watermark	9223 37 00



VILLEROY & BOCH

AUSTRALIA

Argent Australia Pty Ltd Level 1, 22 Arthur Street Fortitude Valley QLD 4006 Australia

Customer Central: +61 1300 364 748 Technical Hotline: +61 1800 356 717 Email: <u>support@customer-central.com.au</u> Homepage: https://www.argentaust.com.au/

GERMANY

Villeroy & Boch AG Bathroom and Wellness Division Headquarters 66693 Mettlach Germany

Tel: +49 (0) 68 64 / 81 0 Fax: +49 (0) 68 64 / 81 1484

921100A2// 2021

Shades and dimensions subject to the usual tolerances. We reserve the right to make technical modifications to the range and alter colours.